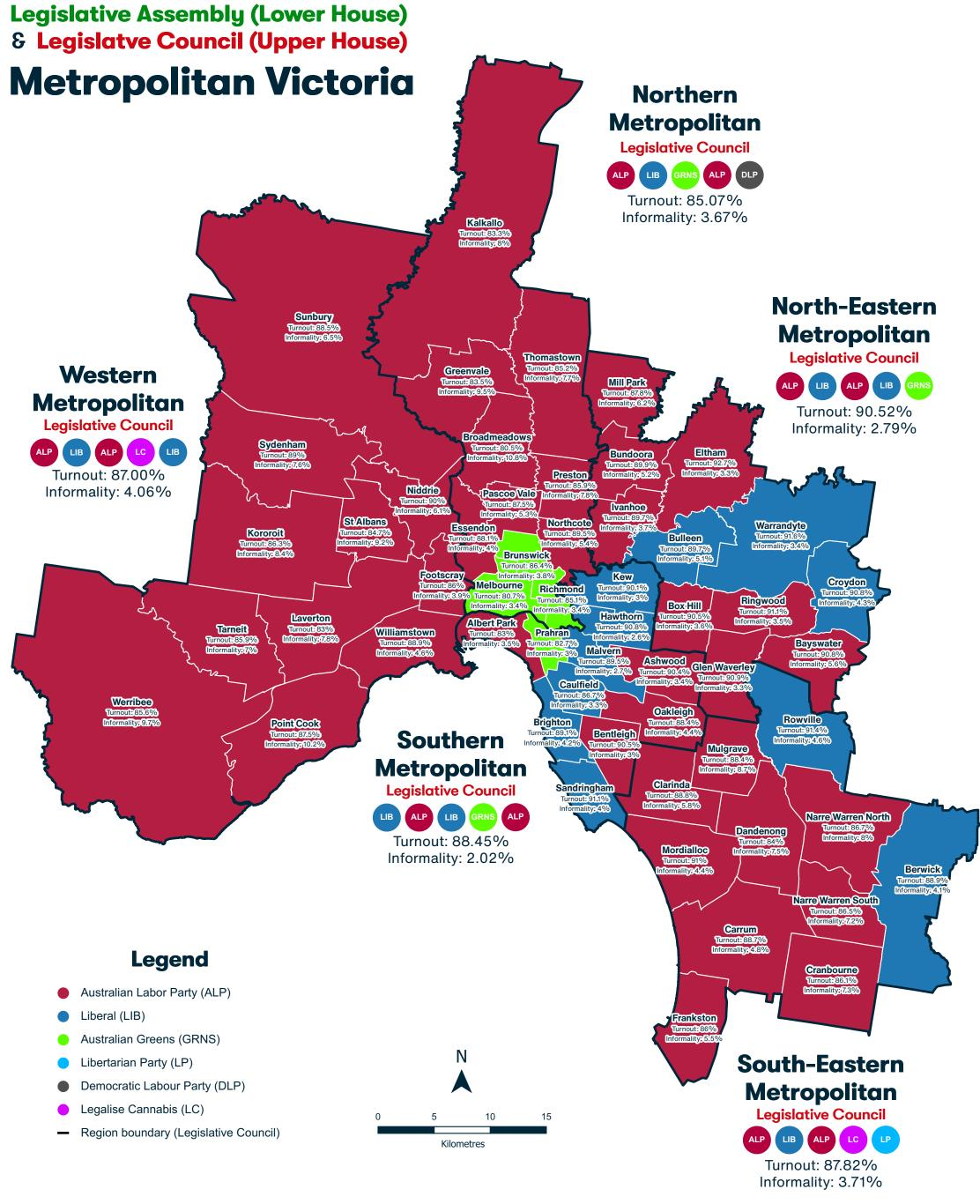
2022 State Election

Participation & Representation



Map prepared by:



Disclaimer:

This content is provided for information purposes only. While every effort has been made to ensure accuracy and authenticity of the content, the Victorian government does not accept any liability to any person for the information provided.

Voter turnout is the number of votes counted as compared to the number of people enrolled to vote. A ballot paper that has not been filled out correctly is known as an informal vote. Informal votes cannot be counted toward the election result.

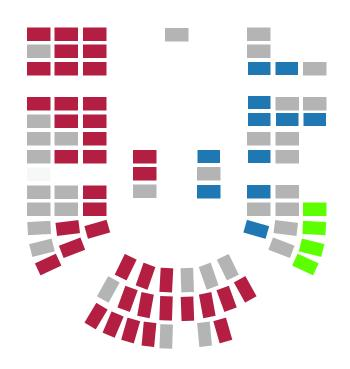
2022 State Election

Participation & Representation

Metropolitan Victoria Legislative Assembly

(Lower House)





Australian Labor Party (ALP)

Liberal (LIB)

Australian Greens (GRNS)

Regional seat

9		Elected	Paticipation		
District	Total nominations		Affiliaton		Informality
Albert Park	8	Nina TAYLOR	Allillaton	83.02%	3.45%
Ashwood	8	Matt FREGON	ALP	90.36%	3.38%
	9	Jackson TAYLOR	ALP	90.75%	5.57%
Bayswater	6	Nick STAIKOS	ALP	90.75%	3.03%
Bentleigh					
Berwick	6	Brad BATTIN	LIB	88.93%	4.06%
Box Hill	9	Paul HAMER	ALP	90.54%	3.56%
Brighton	9	James NEWBURY	LIB	89.06%	4.16%
Broadmeadows	9	Kathleen MATTHEWS-WARD	ALP	80.51%	10.77%
Brunswick	9	Tim READ	GRNS	86.44%	3.84%
Bulleen	8	Matthew GUY	LIB	89.68%	5.14%
Bundoora	7	Colin BROOKS	ALP	89.91%	5.19%
Carrum	7	Sonya KILKENNY	ALP	88.69%	4.77%
Caulfield	7	David SOUTHWICK	LIB	86.73%	3.27%
Clarinda	8	Meng Heang TAK	ALP	88.84%	5.75%
Cranbourne	9	Pauline RICHARDS	ALP	86.09%	7.34%
Croydon	6	David HODGETT	LIB	90.77%	4.31%
Dandenong	7	Gabrielle WILLIAMS	ALP	83.97%	7.47%
Eltham	6	Vicki WARD	ALP	92.68%	3.32%
Essendon	8	Danny PEARSON	ALP	88.09%	4.04%
Footscray	7	Katie HALL	ALP	85.95%	3.94%
Frankston	9	Paul EDBROOKE	ALP	85.97%	5.50%
Glen Waverley	7	John MULLAHY	ALP	90.90%	3.31%
Greenvale	8	Iwan WALTERS	ALP	83.52%	9.49%
Hawthorn	8	John PESUTTO	LIB	90.83%	2.59%
Ivanhoe	6	Anthony CARBINES	ALP	89.72%	3.65%
Kalkallo	9	Ros SPENCE	ALP	83.28%	8.04%
Kew	8	Jess WILSON	LIB	90.07%	3.04%
Kororoit	9	Luba GRIGOROVITCH	ALP	86.28%	8.36%
Laverton	10	Sarah CONNOLLY	ALP	82.98%	7.81%
Malvern	6	Michael O'BRIEN	LIB	89.49%	2.71%
Melbourne	9	Ellen SANDELL	GRNS	80.69%	3.37%
Mill Park	6	Lily D'AMBROSIO	ALP	87.75%	6.23%
Mordialloc	8	Tim RICHARDSON	ALP	91.02%	4.41%
Mulgrave	14	Daniel ANDREWS	ALP	88.40%	8.67%
Narre Warren North	10	Belinda WILSON	ALP	86.65%	8.01%
Narre Warren South	8	Gary MAAS	ALP	86.48%	7.25%
Niddrie	9	Ben CARROLL	ALP	89.95%	6.14%
Northcote	11	Kat THEOPHANOUS	ALP	89.51%	5.42%
Oakleigh	8	Steve DIMOPOULOS	ALP	88.40%	4.36%
Pascoe Vale	8	Anthony CIANFLONE	ALP	87.52%	5.29%
Point Cook	15	Mathew HILAKARI	ALP	87.46%	10.21%
Prahran	6	Sam HIBBINS	GRNS	82.70%	3.02%
Preston	10	Nathan LAMBERT	ALP	85.88%	7.84%
	8	Gabrielle DE VIETRI	GRNS	85.11%	3.36%
Richmond					
Ringwood	7	Will FOWLES	ALP	91.14%	3.53%
Rowville	7	Kim WELLS	LIB	91.36%	4.56%
Sandringham	8	Brad ROWSWELL	LIB	91.15%	4.03%
St Albans	10	Natalie SULEYMAN	ALP	84.73%	9.24%
Sunbury	9	Josh BULL	ALP	88.47%	6.50%
Sydenham	8	Natalie HUTCHINS	ALP	88.99%	7.60%
Tarneit	9	Dylan WIGHT	ALP	85.92%	7.03%
Thomastown	6	Bronwyn HALFPENNY	ALP	85.15%	7.65%
Warrandyte	6	Ryan SMITH	LIB	91.57%	3.39%
Werribee	15	Tim PALLAS	ALP	85.58%	9.72%
Williamstown	8	Melissa HORNE	ALP	88.88%	4.60%



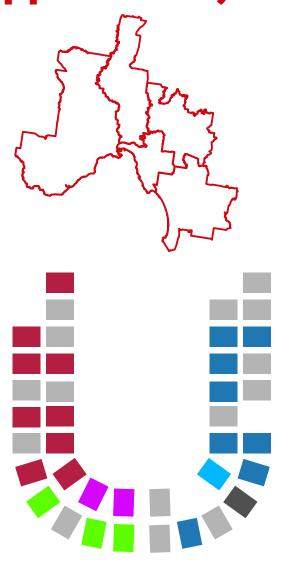
2022 State Election

Participation & Representation

Metropolitan Victoria

Legislative Council

(Upper House)



- Australian Labor Party (ALP)
- Liberal (LIB)
- Australian Greens (GRNS)
- Libertarian Party (LP)
- Democratic Labour Party (DLP)
- Legalise Cannabis (LC)
- Regional seat



	Elected Pat		Paticipat	aticipation	
Region	Nominations	MP	Affiliaiton	Turnout	Informality
North-Eastern Metropolitan	56	Shaun LEANE	ALP	90.52%	2.79%
North-Eastern Metropolitan	56	Matthew BACH	LIB	90.52%	2.79%
North-Eastern Metropolitan	56	Sonja TERPSTRA	ALP	90.52%	2.79%
North-Eastern Metropolitan	56	Nick McGOWAN	LIB	90.52%	2.79%
North-Eastern Metropolitan	56	Aiv PUGLIELLI	GRNS	90.52%	2.79%
Northern Metropolitan	58	Sheena WATT	ALP	85.07%	3.67%
Northern Metropolitan	58	Evan MULHOLLAND	LIB	85.07%	3.67%
Northern Metropolitan	58	Samantha RATNAM	GRNS	85.07%	3.67%
Northern Metropolitan	58	Enver ERDOGAN	ALP	85.07%	3.67%
Northern Metropolitan	58	Adem SOMYUREK	DLP	85.07%	3.67%
South-Eastern Metropolitan	56	Lee TARLAMIS	ALP	87.82%	3.71%
South-Eastern Metropolitan	56	Ann-Marie HERMANS	LIB	87.82%	3.71%
South-Eastern Metropolitan	56	Michael GALEA	ALP	87.82%	3.71%
South-Eastern Metropolitan	56	Rachel PAYNE	LC	87.82%	3.71%
South-Eastern Metropolitan	56	David LIMBRICK	LP	87.82%	3.71%
Southern Metropolitan	54	David DAVIS	LIB	88.45%	2.02%
Southern Metropolitan	54	John BERGER	ALP	88.45%	2.02%
Southern Metropolitan	54	Georgie CROZIER	LIB	88.45%	2.02%
Southern Metropolitan	54	Katherine COPSEY	GRNS	88.45%	2.02%
Southern Metropolitan	54	Ryan BATCHELOR	ALP	88.45%	2.02%
Western Metropolitan	62	Lizzie BLANDTHORN	ALP	87.00%	4.06%
Western Metropolitan	62	Moira DEEMING	LIB	87.00%	4.06%
Western Metropolitan	62	Ingrid STITT	ALP	87.00%	4.06%
Western Metropolitan	62	David ETTERSHANK	LC	87.00%	4.06%
Western Metropolitan	62	Trung LUU	LIB	87.00%	4.06%